

**Door-Type Dish Machine** 











### SPECIFIER STATEMENT

Specified unit will be NSF rated, Centerline™ by Hobart chemical sanitizing door-type dishwasher. Features recirculating design, two selectable cycles, pumped drain, 18" door opening, .86 gallons per rack, LED temperature and operator display, service diagnostics, detergent, rinse aid and sanitizer pumps. Constructed of stainless steel, rated at 51 racks per hour. 120/60/1 standard voltage.

1 year parts and labor warranty.

Project		
AIA #	SIS #	
Item #	Quantity	C.S.I. Section 114000

#### **MODEL**

□ **CDL** Chemical sanitizing

### STANDARD FEATURES

- + 51 racks per hour
- + .86 gallons of water per rack
- + Chemical sanitizing
- + Recirculating design
- + Top-mounted user interface with digital temperature display
- + 4-sided door
- + 1 standard cycle with optional extended cycle
- + 18" pillarless door opening
- + Snap-in, revolving upper and lower anti-clogging wash & rinse arm; low-profile, single-arm design
- + Removable, 2-part stainless steel scrap screen
- + Soft start
- + Automatic pumped drain
- + Automatic fill
- + Service diagnostics with error notifications
- + Delime notification and cycle
- + Chemical pumps standard
- + Electric tank heat
- + Door actuated start
- + Straight through or corner installation

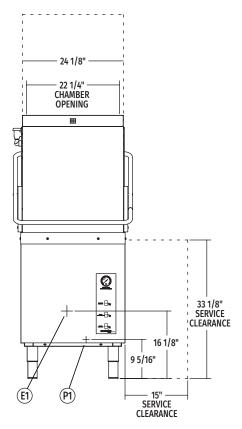
### **OPTIONS & ACCESSORIES** (Available at extra cost)

- ☐ Chemical sensing indicators (low chemical alert)
- ☐ Corner splash kit
- ☐ Water hammer arrestor kit
- ☐ Pumped drain air gap kit
- ☐ Peg rack
- □ Combination rack
- ☐ Flanged feet

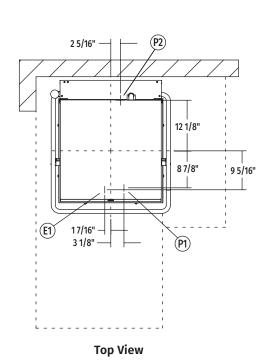
Approved by	Date	Approved by	Date

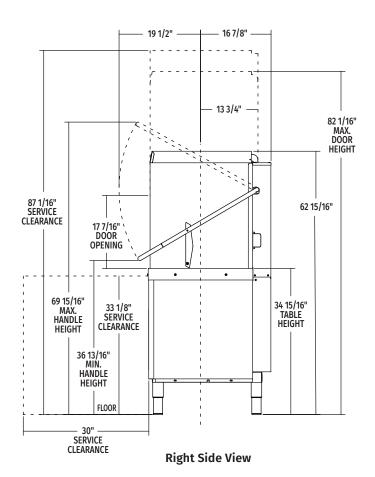


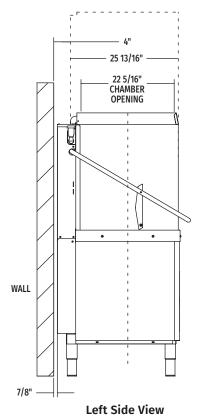
**Door-Type Dish Machine** 



**Front View** 







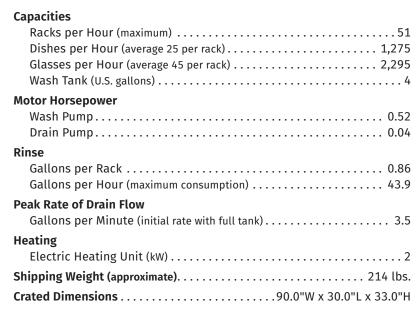


**Door-Type Dish Machine** 

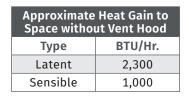
#### **LEGEND**

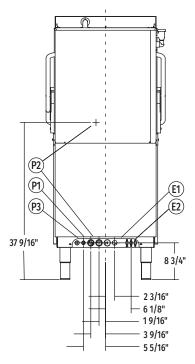
Electrical Connections				
E1	E1 Electrical connection: 1-1/8" dia. hole for 1" trade size conduit; 8-3/4" AFF.			
Plumbing Connections				
P1	Single fill and rinse connection: 3/4" female garden hose fitting on 9' long hose supplied with machine; 120°F water minimum for CDL 140°F recommended.			
P2	Drain connection: 19mm barb fitting with 9' long hose supplied with machine.			
Р3	Chemical supply: Detergent, sanitizer and rinse aid; approximately 8-3/4" AFF. 9' long tubing supplied with machine.			

### **SPECIFICATIONS**

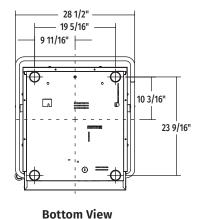


CDL Single Point Electrical Service Connection as Shown Below					
Elec. Specs	Rated Amps	Minimum Supply Circuit Ampacity	Maximum Protective Device		
120/60/1	17.1	20	20		





**Back View** 



**WARNING:** Electrical and grounding connections must comply with the applicable portion of

must comply with the applicable portion of the National Electrical Code and/or other local electrical codes.

Plumbing connections must comply with applicable sanitary, safety, and plumbing codes.



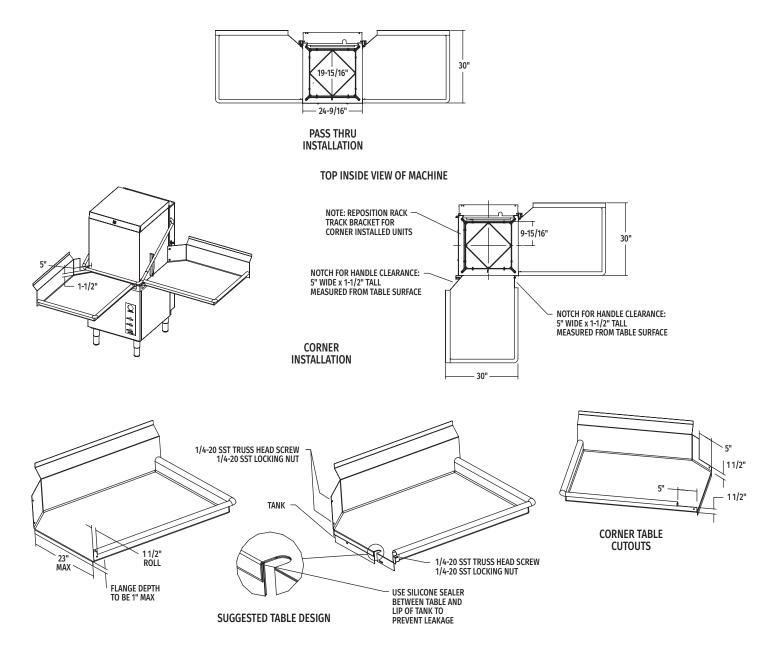
**Door-Type Dish Machine** 

### **Plumbing Notes:**

- Water hammer arrestor (meeting ASSE-1010 standard or equivalent) to be supplied (by others) in common water supply line at service connection.
- Recommended water hardness to be 3 grains or less for best results.
- Recommended building flowing water pressure to the dishwasher is 20-25 PSI. If pressures higher than 25 PSI are present, a pressure regulating valve with internal thermal expansion bypass must be supplied (by others) in the water line to the dishwasher.
- 4. For convenience when cleaning, water tap should be installed near machine with heavy duty hose and squeeze valve.

#### **Miscellaneous Notes:**

- All vertical dimensions taken from floor line may increase or decrease 1-1/4" depending on leg adjustment.
- 2. Vent hood (if required) to provide a minimum of 450 CFM exhaust (ref installation instructions).
- 3. Net weight of machine: 199 lbs. Domestic shipping weight: 214 lbs.
- 4. Size of racks 193/4" x 193/4".



As continued product improvement is a policy of Hobart, specifications are subject to change without notice.

